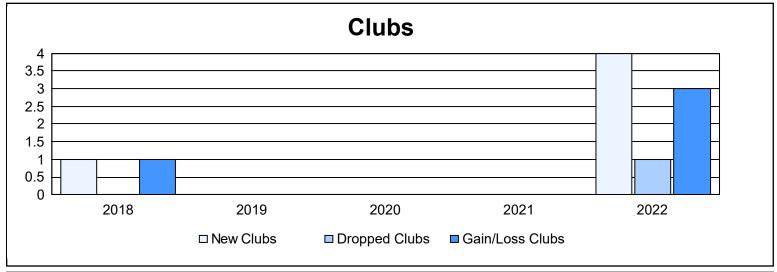
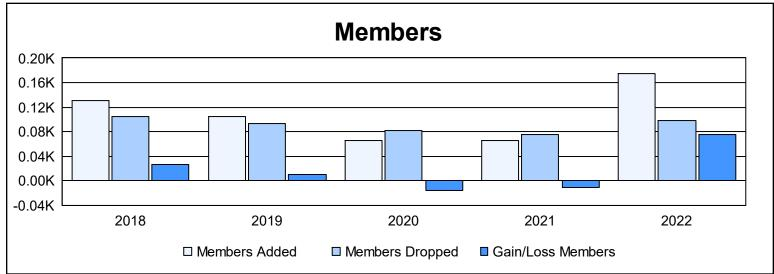
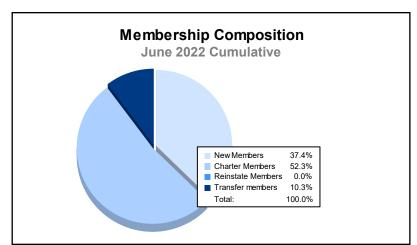
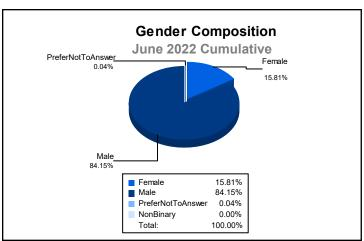
District 111BN As of June 2022 Cumulative

Year	New Clubs	Dropped Clubs	Gain/ Loss Clubs	New Members	Charter Members	Reinstate Members	Transfer Members	Total Member Added	Total Members Dropped	Gain/ Loss Members
2017-2018	1	0	1	100	20	1	10	131	104	27
2018-2019	0	0	0	89	5	2	8	104	94	10
2019-2020	0	0	0	62	0	0	4	66	82	-16
2020-2021	0	0	0	56	0	3	6	65	76	-11
2021-2022	4	1	3	65	91	0	18	174	98	76
Average	1	0	1	74	23	1	9	108	91	17









MBR0065 Page 2 of 2 5/5/2023 1:39:04PM